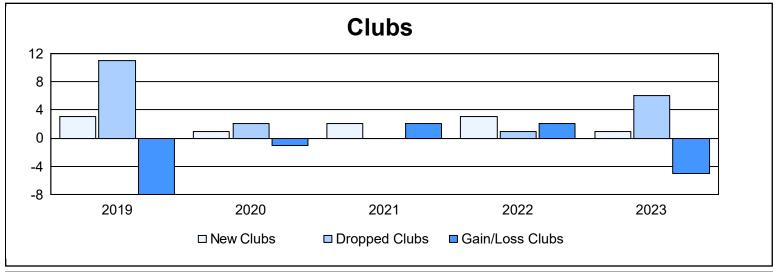
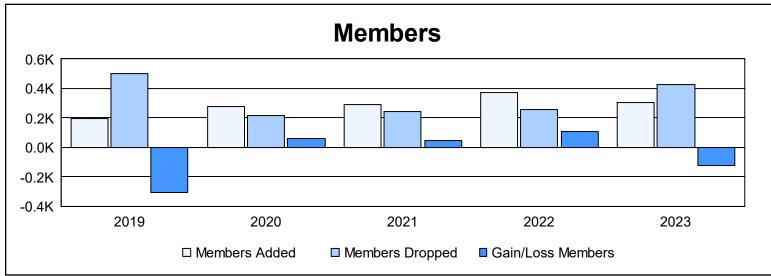
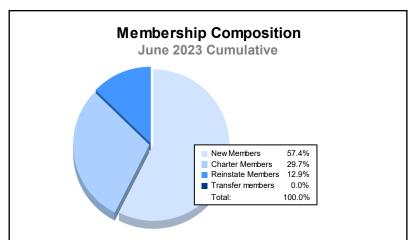
District 411 A

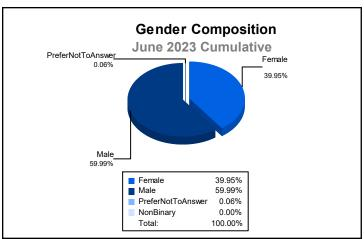
As of June 2023 Cumulative

Year	New Clubs	Dropped Clubs	Gain/ Loss Clubs	New Members	Charter Members	Reinstate Members	Transfer Members	Total Member Added	Total Members Dropped	Gain/ Loss Members
2018-2019	3	11	-8	89	91	11	3	194	502	-308
2019-2020	1	2	-1	192	68	15	2	277	218	59
2020-2021	2	0	2	226	46	8	9	289	241	48
2021-2022	3	1	2	263	102	6	0	371	260	111
2022-2023	1	6	-5	174	90	39	0	303	424	-121
Average	2	4	-2	189	79	16	3	287	329	-42









MBR0065 Page 2 of 2 5/10/2024 0:27:48PM